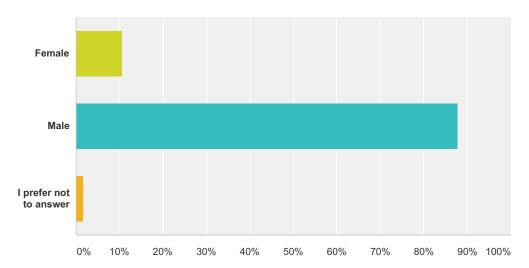
Q1 What is your gender?

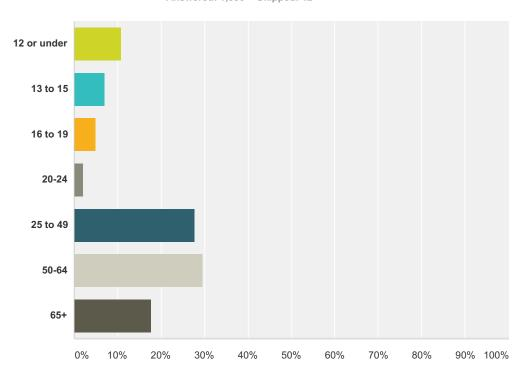
Answered: 1,583 Skipped: 15



Answer Choices	Responses	
Female	10.55%	167
Male	87.81%	1,390
I prefer not to answer	1.64%	26
Total		1,583

Q2 What is your age?

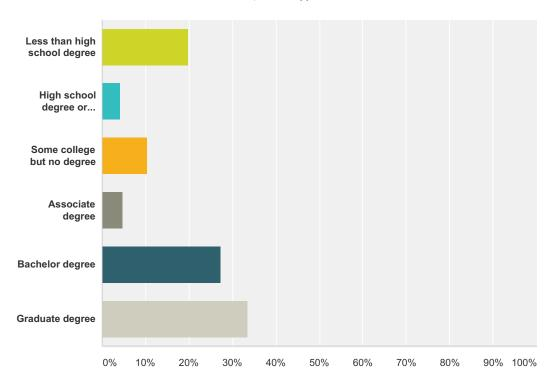
Answered: 1,586 Skipped: 12



Answer Choices	Responses	
12 or under	10.78%	171
13 to 15	7.19%	114
16 to 19	4.92%	78
20-24	2.14%	34
25 to 49	27.68%	439
50-64	29.63%	470
65+	17.65%	280
Total		1,586

Q3 What is the highest level of school you have completed or the highest degree you have received?

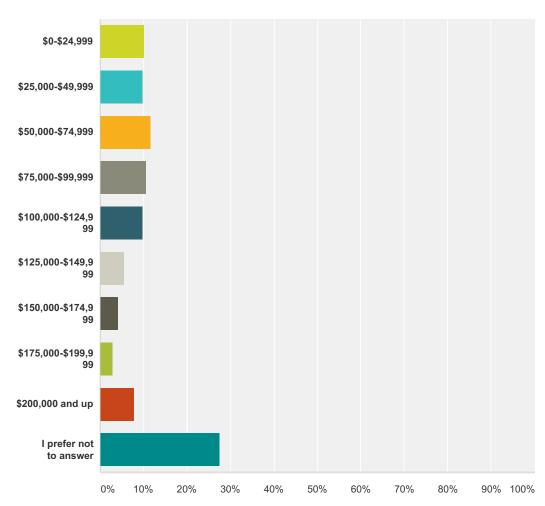
Answered: 1,575 Skipped: 23



Answer Choices	Responses	
Less than high school degree	19.75%	311
High school degree or equivalent (e.g., GED)	4.13%	65
Some college but no degree	10.54%	166
Associate degree	4.70%	74
Bachelor degree	27.30%	430
Graduate degree	33.59%	529
Total		1,575

Q4 What is your approximate average household income?

Answered: 1,576 Skipped: 22

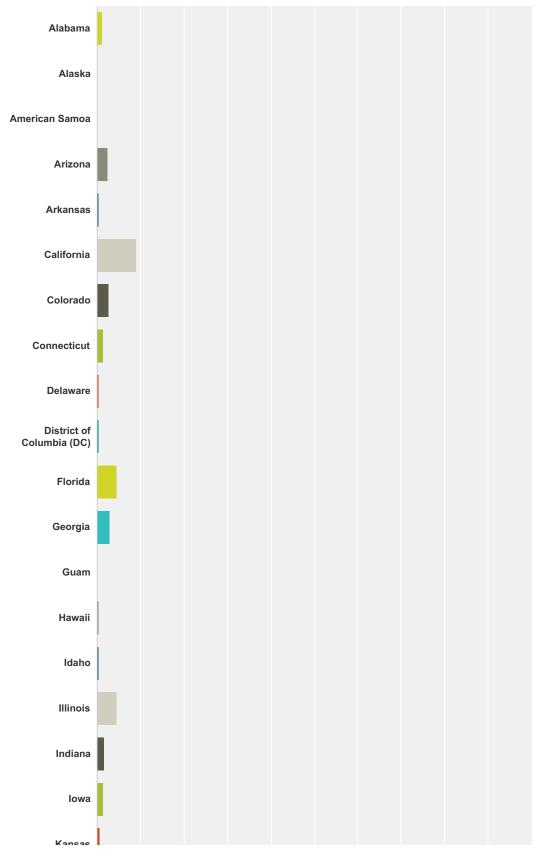


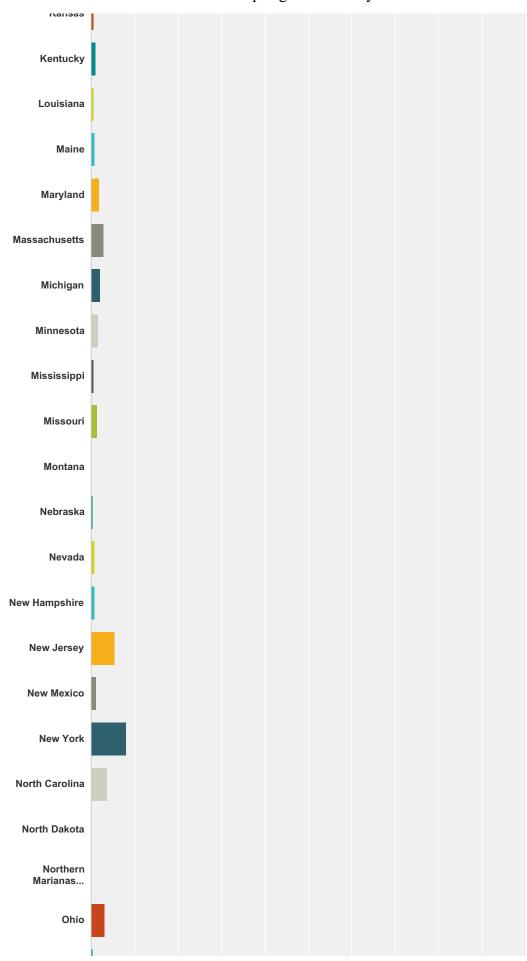
Answer Choices	Responses
\$0-\$24,999	10.15% 160
\$25,000-\$49,999	9.71%
\$50,000-\$74,999	11.68% 184
\$75,000-\$99,999	10.72%
\$100,000-\$124,999	9.71%
\$125,000-\$149,999	5.65%
\$150,000-\$174,999	4.12% 65
\$175,000-\$199,999	2.86% 45
\$200,000 and up	7.93% 125

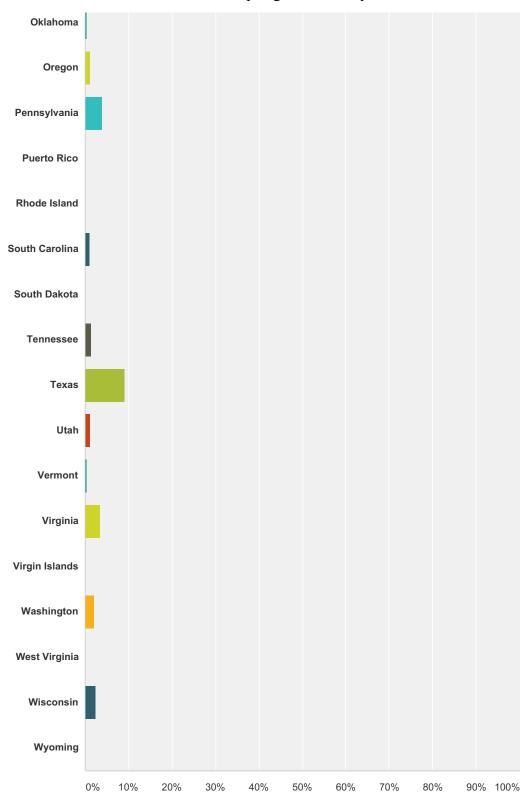
I prefer not to answer	27.47% 433
Total	1,576

Q5 In what state or U.S. territory do you live? (click on Drop-down Menu)

Answered: 1,556 Skipped: 42







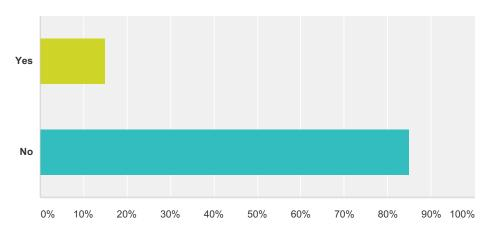
Answer Choices	Responses	
Alabama	1.29%	20
Alaska	0.13%	2
American Samoa	0.00%	0

Arizona	2.44%	38
Arkansas	0.32%	5
California	9.00%	140
Colorado	2.63%	41
Connecticut	1.54%	24
Delaware	0.51%	8
District of Columbia (DC)	0.51%	8
Florida	4.56%	71
Georgia	2.96%	46
Guam	0.13%	2
Hawaii	0.45%	7
Idaho	0.51%	8
Illinois	4.63%	72
Indiana	1.61%	25
lowa	1.41%	22
Kansas	0.64%	10
Kentucky	0.96%	15
Louisiana	0.64%	10
Maine	0.90%	14
Maryland	1.86%	29
Massachusetts	3.02%	47
Michigan	1.99%	31
Minnesota	1.67%	26
Mississippi	0.64%	10
Missouri	1.54%	24
Montana	0.06%	1
Nebraska	0.51%	8
Nevada	0.90%	14
New Hampshire	0.90%	14
New Jersey	5.33%	83
New Mexico	1.16%	18
New York	8.10%	126

North Carolina	3.73%	58
North Dakota	0.19%	3
Northern Marianas Islands	0.00%	0
Ohio	3.15%	49
Oklahoma	0.39%	6
Oregon	1.22%	19
Pennsylvania	3.92%	61
Puerto Rico	0.19%	3
Rhode Island	0.06%	1
South Carolina	0.96%	15
South Dakota	0.19%	3
Tennessee	1.48%	23
Texas	9.19%	143
Utah	1.16%	18
Vermont	0.32%	5
Virginia	3.53%	55
Virgin Islands	0.00%	0
Washington	2.12%	33
West Virginia	0.19%	3
Wisconsin	2.44%	38
Wyoming	0.06%	1
otal		1,556

Q6 Have you ever made a donation to the USCF?





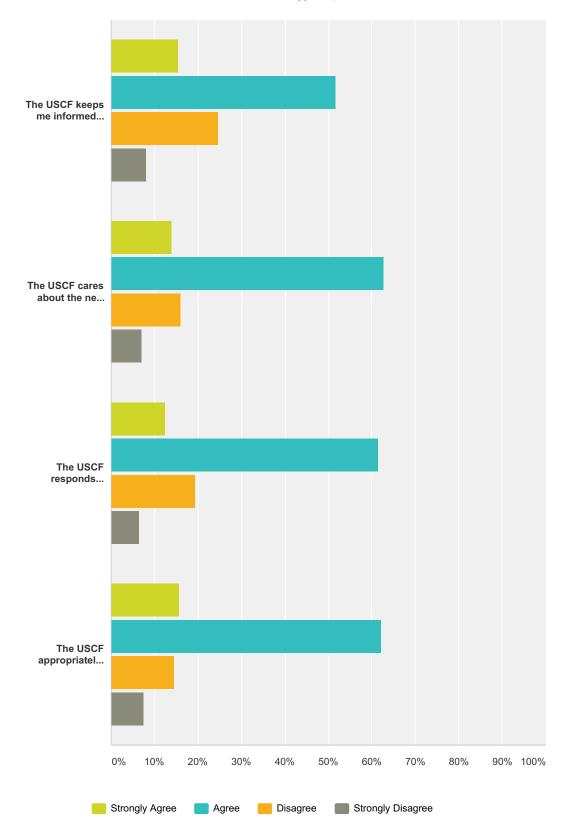
Answer Choices	Responses	
Yes	14.97%	237
No	85.03%	1,346
Total		1,583

Q7 Why did you donate to the USCF?

Answered: 144 Skipped: 1,454

Q8 As a donor, please indicate the extent to which you agree or disagree with the following statements.

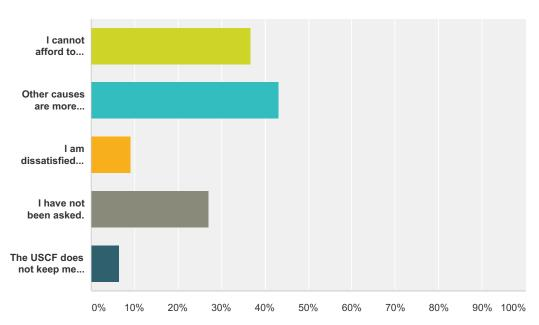
Answered: 211 Skipped: 1,387



	Strongly Agree	Agree	Disagree	Strongly Disagree	Total
The USCF keeps me informed about how my money is used.	15.46%	51.69%	24.64%	8.21%	
	32	107	51	17	207
The USCF cares about the needs of donors.	14.07%	62.81%	16.08%	7.04%	
	28	125	32	14	199
The USCF responds promptly to donor requests.	12.43%	61.62%	19.46%	6.49%	
	23	114	36	12	185
The USCF appropriately recognizes my charitable contributions.	15.66%	62.12%	14.65%	7.58%	
	31	123	29	15	198

Q9 Which of the following describes why you have not donated to the USCF? Please check all that apply.

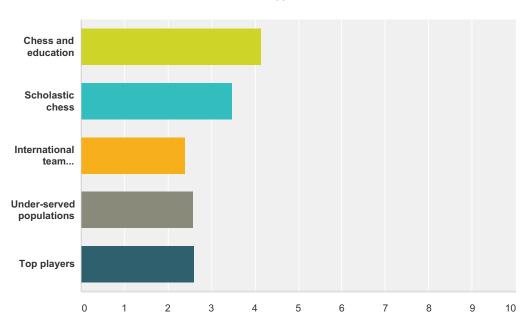
Answered: 1,121 Skipped: 477



Answer Choices	Responses	
I cannot afford to contribute.	36.84%	413
Other causes are more important to me.	43.18%	484
I am dissatisfied with the USCF's performance.	9.19%	103
I have not been asked.	27.12%	304
The USCF does not keep me sufficiently informed.	6.51%	73
Total Respondents: 1,121		

Q10 How important to you are the following areas of our work? Please rank in order of importance (1 being the most important, and 5 being the least important).

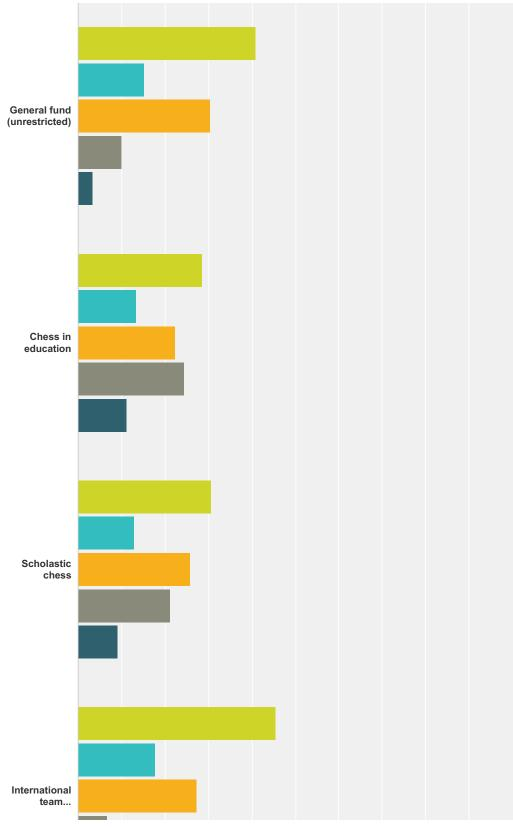


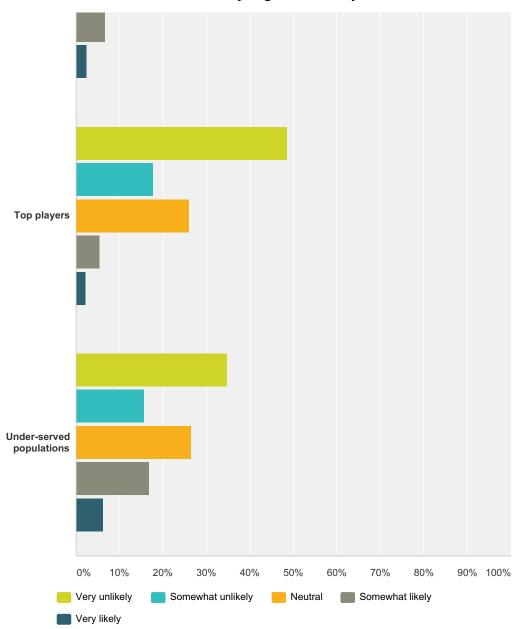


	1	2	3	4	5	Total	Score
Chess and education	56.92%	20.52%	9.56%	6.59%	6.41%		
	613	221	103	71	69	1,077	4.15
Scholastic chess	19.84%	39.59%	19.22%	11.43%	9.92%		
	224	447	217	129	112	1,129	3.48
International team competition	6.88%	11.71%	22.77%	32.71%	25.93%		
	74	126	245	352	279	1,076	2.41
Under-served populations	9.45%	14.82%	27.04%	21.66%	27.04%		
	109	171	312	250	312	1,154	2.58
Top players	13.18%	13.18%	22.21%	23.60%	27.83%		
	162	162	273	290	342	1,229	2.60

Q11 How likely are you to consider making a donation to support the following areas in the future?

Answered: 1,308 Skipped: 290

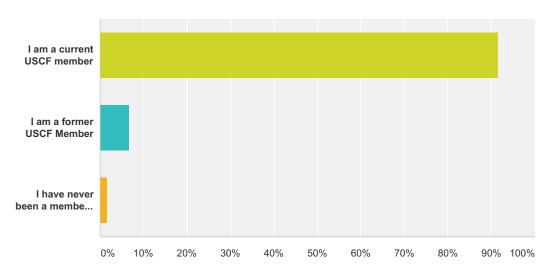




	Very unlikely	Somewhat unlikely	Neutral	Somewhat likely	Very likely	Total
General fund (unrestricted)	40.99%	15.26%	30.45%	9.99%	3.30%	
	521	194	387	127	42	1,271
Chess in education	28.63%	13.26%	22.39%	24.49%	11.23%	
	367	170	287	314	144	1,282
Scholastic chess	30.63%	12.91%	25.91%	21.34%	9.21%	
	389	164	329	271	117	1,270
International team competitions	45.47%	17.81%	27.42%	6.76%	2.54%	
	572	224	345	85	32	1,258
Top players	48.57%	17.75%	26.11%	5.33%	2.23%	
	610	223	328	67	28	1,256
Under-served populations	34.79%	15.57%	26.53%	16.84%	6.27%	
	438	196	334	212	79	1,259

Q12 Which of the following describes you best?

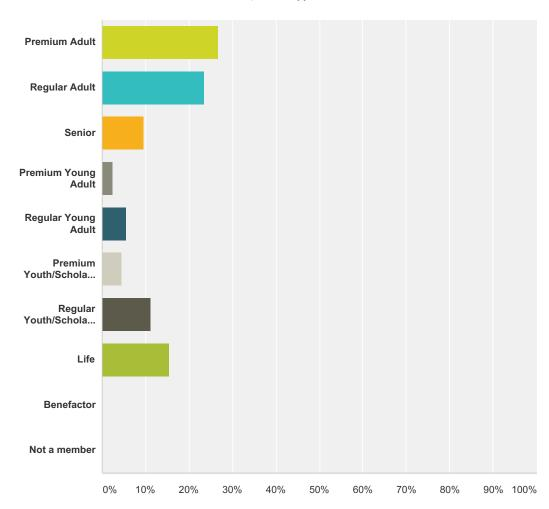
Answered: 1,314 Skipped: 284



Answer Choices	Responses	
I am a current USCF member	91.55%	1,203
I am a former USCF Member	6.70%	88
I have never been a member of the USCF	1.75%	23
Total		1,314

Q13 What type of membership do you have? Note: Premium memberships come with printed copy of Chess Life or CL4K.

Answered: 1,196 Skipped: 402

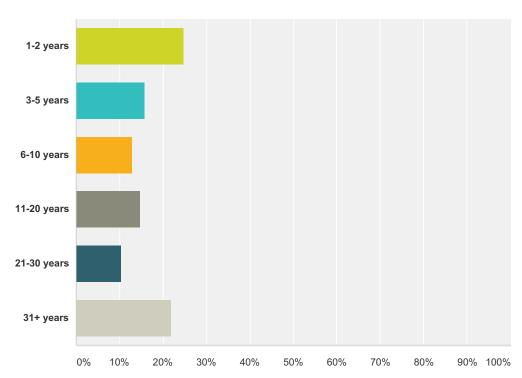


swer Choices	Responses	
Premium Adult	26.76%	320
Regular Adult	23.49%	281
Senior	9.53%	114
Premium Young Adult	2.42%	29
Regular Young Adult	5.69%	68
Premium Youth/Scholastic	4.68%	56
Regular Youth/Scholastic	11.37%	136
Life	15.55%	186
Benefactor	0.25%	3

Not a member	0.25% 3
Total	1,196

Q14 How many years (in total) have you been a USCF Member?

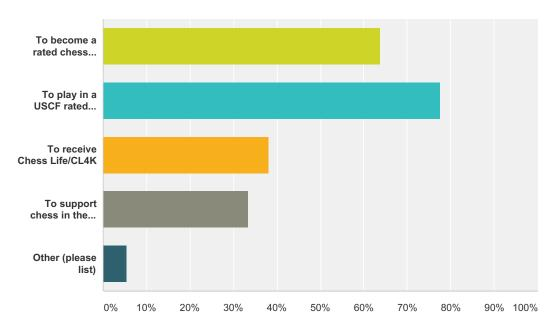
Answered: 1,196 Skipped: 402



Answer Choices	Responses	
1-2 years	24.75%	296
3-5 years	15.89%	190
6-10 years	12.88%	154
11-20 years	14.80%	177
21-30 years	10.54%	126
31+ years	21.91%	262
Total Respondents: 1,196		

Q15 Why did you become a member of the USCF? (feel free to check more than one)

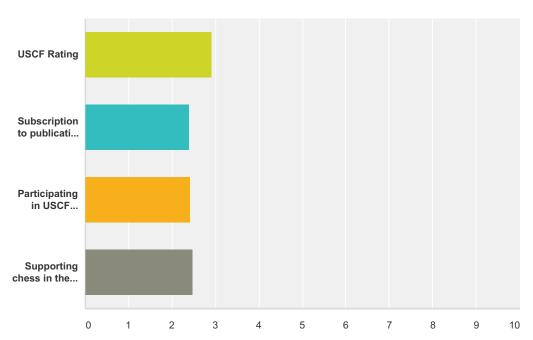
Answered: 1,192 Skipped: 406



Answer Choices	Responses	
To become a rated chess player	63.84%	761
To play in a USCF rated event	77.68%	926
To receive Chess Life/CL4K	38.17%	455
To support chess in the United States	33.47%	399
Other (please list)	5.37%	64
Total Respondents: 1,192		

Q16 How would you order the following, in terms of value of being a USCF member? Please rank in order of importance from least important to most important.

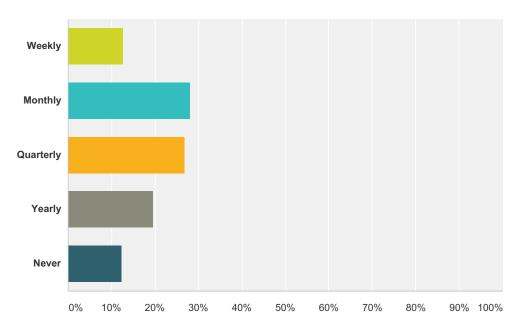




	Least important	Somewhat important	Very important	Most important	Total	Weighted Average
USCF Rating	9.70%	22.87%	32.41%	35.02%		
	115	271	384	415	1,185	2.93
Subscription to publications (Chess Life and	22.77%	29.82%	30.84%	16.57%		
CL4K)	268	351	363	195	1,177	2.41
Participating in USCF National Events	23.15%	30.55%	26.04%	20.26%		
	272	359	306	238	1,175	2.43
Supporting chess in the United States	16.52%	35.95%	29.05%	18.48%		
	194	422	341	217	1,174	2.49

Q17 When active, how often do you/did you play in USCF-rated tournaments?

Answered: 1,153 Skipped: 445



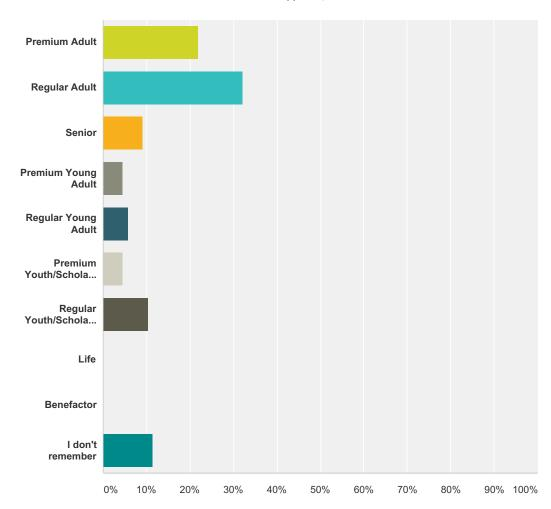
Answer Choices	Responses	
Weekly	12.75%	147
Monthly	28.27%	326
Quarterly	26.97%	311
Yearly	19.69%	227
Never	12.32%	142
Total		1,153

Q18 What can the USCF do to enhance your USCF membership experience?

Answered: 573 Skipped: 1,025

Q19 What type of membership did you have? Note: Premium memberships come with a printed copy of Chess Llfe or CL4K.

Answered: 87 Skipped: 1,511

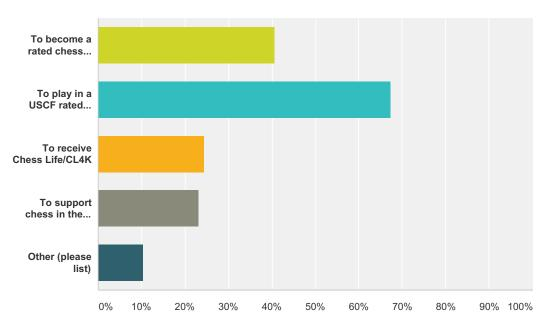


Answer Choices	Responses	
Premium Adult	21.84%	19
Regular Adult	32.18%	28
Senior	9.20%	8
Premium Young Adult	4.60%	4
Regular Young Adult	5.75%	5
Premium Youth/Scholastic	4.60%	4
Regular Youth/Scholastic	10.34%	9
Life	0.00%	0
Benefactor	0.00%	0

I don't remember	11.49%	10
Total		87

Q20 Why did you become a member of the USCF?

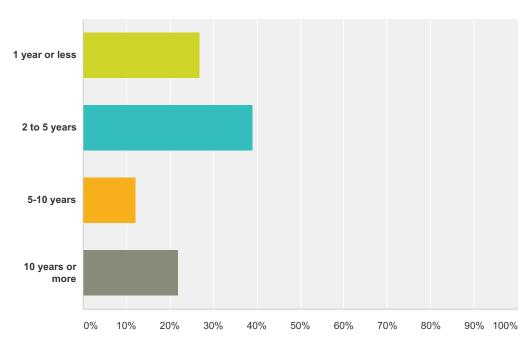
Answered: 86 Skipped: 1,512



Answer Choices	Responses	
To become a rated chess player	40.70%	35
To play in a USCF rated event	67.44%	58
To receive Chess Life/CL4K	24.42%	21
To support chess in the United States	23.26%	20
Other (please list)	10.47%	9
Total Respondents: 86		

Q21 How long were you a member before you let your membership lapse?

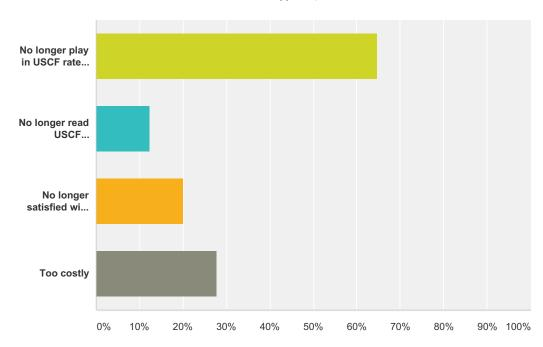
Answered: 82 Skipped: 1,516



Answer Choices	Responses	
1 year or less	26.83%	22
2 to 5 years	39.02%	32
5-10 years	12.20%	10
10 years or more	21.95%	18
Total	8	82

Q22 Why did you let your USCF membership lapse?

Answered: 65 Skipped: 1,533



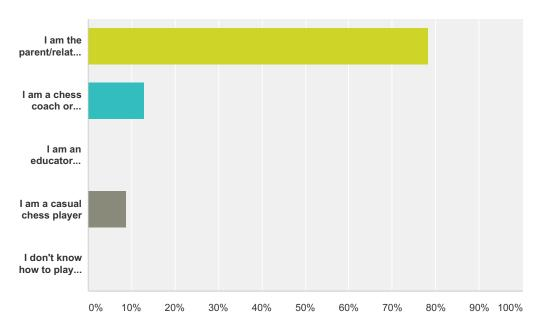
Answer Choices	Responses	
No longer play in USCF rated tournaments or events	64.62%	42
No longer read USCF publications (Chess Life or CL4K)	12.31%	8
No longer satisfied with member services	20.00%	13
Too costly	27.69%	18
Total Respondents: 65		

Q23 How could the USCF have improved your membership experience?

Answered: 42 Skipped: 1,556

Q24 Which of the following best describes you?

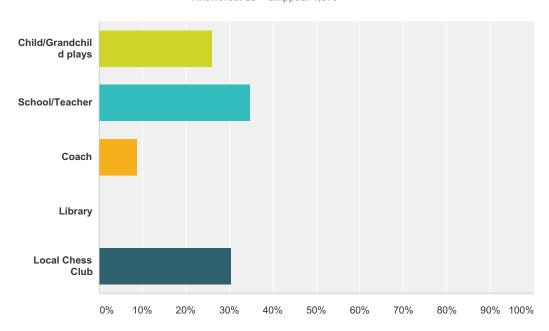
Answered: 23 Skipped: 1,575



swer Choices	Responses	
I am the parent/relative of a chess player	78.26%	18
I am a chess coach or teacher	13.04%	3
I am an educator interested in using chess as an educational tool	0.00%	0
I am a casual chess player	8.70%	2
I don't know how to play chess but I would like to learn	0.00%	0
ıl		23

Q25 How did you learn about the USCF?

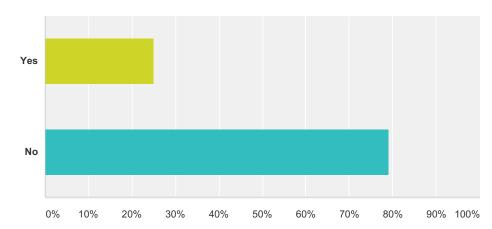
Answered: 23 Skipped: 1,575



Answer Choices	Responses	
Child/Grandchild plays	26.09%	6
School/Teacher	34.78%	8
Coach	8.70%	2
Library	0.00%	0
Local Chess Club	30.43%	7
Total		23

Q26 Are you interested in becoming a member of the USCF?

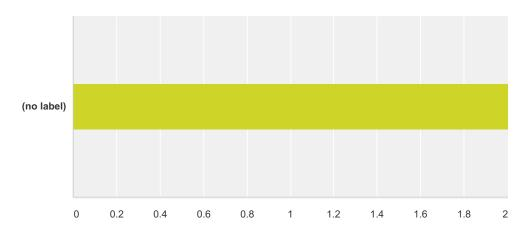
Answered: 24 Skipped: 1,574



Answer Choices	Responses
Yes	25.00% 6
No	79.17% 19
Total Respondents: 24	

Q27 How would you rate your overall satisfaction with the USCF?

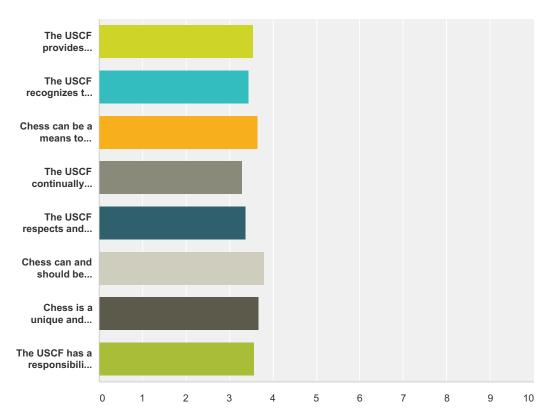
Answered: 1,190 Skipped: 408



	Excellent	Pretty Good	Fair	Poor	Total	Weighted Average
(no label)	25.04%	54.12%	16.64%	4.20%		
	298	644	198	50	1,190	2.00

Q28 To what extent do you agree or disagree with the statements below?

Answered: 1,263 Skipped: 335



	Strongy Disagree	Disagree	Agree	Strongly Agree	Neither agree or disagree	Total	Weighted Average
The USCF provides responsive, adaptive and pro-active customer service.	3.74%	6.93% 87	44.51% 559	19.98%	24.84% 312	1 256	3.5
service.	47	87	559	251	312	1,256	3.5
The USCF recognizes the value of excellence both in chess as an	3.27%	4.87%	50.40%	27.96%	13.50%		
activity and the services we provide to our customers.	41	61	631	350	169	1,252	3.4
Chess can be a means to advancing education-related skill sets as	2.80%	1.76%	31.81%	54.92%	8.71%		
well as understanding of the history, growth and evolution of the game.	35	22	398	687	109	1,251	3.6
The USCF continually informs and is informed by our members and	4.34%	11.74%	49.12%	19.13%	15.68%		
customers.	54	146	611	238	195	1,244	3.3
The USCF respects and maintains the relationships with its	3.79%	9.02%	48.99%	21.51%	16.68%		
customers and stakeholders as well as the game of chess itself.	47	112	608	267	207	1,241	3.3
Chess can and should be enjoyed by individuals regardless of	3.12%	1.04%	21.17%	63.34%	11.34%		
social, economic or demographic classification.	39	13	265	793	142	1,252	3.7
Chess is a unique and iconic game, and we must constantly	2.49%	3.05%	33.20%	47.67%	13.59%		
celebrate that uniqueness and reflect it in our activities and services.	31	38	413	593	169	1,244	3.6
The USCF has a responsibility to extend the knowledge and	3.54%	4.02%	36.41%	44.86%	11.17%		
appreciation for chess beyond active USCF members.	44	50	453	558	139	1,244	3.

Q29 What can the USCF do to improve its services?

Answered: 512 Skipped: 1,086

Q30 If you would like to be entered into a drawing to win a \$50 gift certificate to USCF Sales, please enter your email address below.

Answered: 728 Skipped: 870

Answer Choices	Responses
Name:	0.00%
Company:	0.00%
Address:	0.00%
Address 2:	0.00%
City/Town:	0.00%
State:	0.00%
ZIP:	0.00%
Country:	0.00%
Email Address:	100.00% 728
Phone Number:	0.00%